Panasonic ideas for life





Elegant Styling, All-Round Versatility



Style, Features and Convenience

Panasonic's new LCD projectors—
PT-LB75NTU and PT-LB75U—are ideal for anyone who wants an easy-to-use projector but doesn't want to compromise on image quality and performance. The highly advanced dust-resistant design minimizes image degradation by reducing the entry of dust into the unit. The design includes "gapless" touch-sensor controls on the top panel and an airtight structure that

concentrates the air intake into a single location. Panasonic's original Daylight View 4 feature provides bright, crisp images even in brightly lit conditions. The PT-LB75NTU also include an easy-to-use wireless function. In short, the PT-LB75NTU and PT-LB75U incorporate the unique essence and versatility of Panasonic projector technologies while maintaining an elegant design.



Dust-Resistant Design and Full-Featured Performance

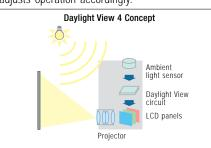


Dust-Resistant Structure Minimizes Image Degradation

After a projector has been used for some time, dust particles that have entered the interior accumulate on the optical components and lower performance. The PT-LB75NTU/LB75U prevents this with a unique dust-resistant design. This totally redesigned package has touch-sensor controls that eliminate the gaps around conventional buttons and a lens cover. The design also incorporates a cover that protects the zoom/focus ring when not in use. These features combine to help reduce dust entry. Inside the projector, the airflow is efficiently controlled by a structure that reduces contact between external air and the optical components. This all works together with the high-performance Micro Cut Filter to minimize image degradation.

Daylight View 4 Offers Clear, Crisp Images Even in Bright Surroundings*2

The PT-LB75NTU/LB75U features Panasonic's Daylight View 4 technology. Sharp edges are achieved with the new "Edge Enhancer Control" and "Gamma Curve Control." Remarkable detail is provided and perceived brightness and contrast are enhanced, so images appear crisp, vivid, 3-dimensional and easy to see even in brightly lit rooms. Daylight View 4 also includes a built-in ambient light sensor that automatically detects room brightness and adjusts operation accordingly.





Touch-sensor controls on the top



A zoom/focus ring cover and a lens cover



Daylight

Micro Cut Filter

Daylight View 4



Simulated image with Daylight View 4 turned off. Overall contrast appears lower, and images in dark areas cannot be seen.





Simulated image with Daylight View 4 turned on. Detail, depth, brightness and contrast over the entire image are enhanced.



² There is no actual change in the rated brightness or contrast ratio.

Versatile Wireless Presentation

Easy Wireless Projection

With the wireless capability of the PT-LB75NTU, you don't need cables to connect a PC, either Windows® or Mac.® That means it's easy to bring in a laptop (with a wireless LAN function) and deliver a smooth, hassle-free presentation. You can make the connection settings quickly and easily using the supplied Wireless Manager ME 5.0 software. When the presentation is finished, Wireless Manager restores the PC to its previous LAN settings, so the PC is ready to reconnect to your LAN.

Multi Live Mode: Wireless Projection from Multiple PCs

The PT-LB75NTU provides a host of convenient wireless functions, including Live mode and Multi-Live mode. In Live mode, the image projected is identical to the image seen on the PC screen. In Multi-Live mode, you can wirelessly connect with multiple PCs.

Other wireless functions include Wireless Prompter (Secondary Display Transmission), selective area transmission, and a 16-window index style that lets you project images from up to 16 PCs at the same time. Wireless transmission is possible from one PC to a maximum of eight projectors at a time.

Selective Area Transmission

By circling any area of the image, you can specify the necessary information to enlarge and display that area on the projection screen.

Projector Signal Map


The signal map graphically shows the strength of wireless connection signals. This is convenient, for example, when several projectors are being used in adjacent school classrooms because it lets the user know which projector is to be used.

Extended Mac OS X Compatibility

In addition to its Windows Vista® compatibility, Wireless Manager ME 5.0 is fully compatible with Mac OS X 10.4/10.5.*3

3 Except for the Wireless Prompter (Secondary Display Transmis-

Easy Wireless Projection



Wireless Manager Control Panel (Launcher).

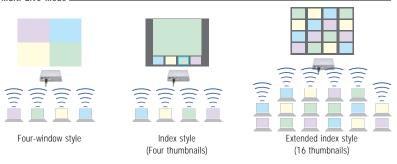


Virtual Remote Control

The same graphics used on the projector's remote control can be displayed on the PC screen. This makes it easy to operate the projector right from the PC, without having to use the remote control.



Multi Live Mode



Selective Area Transmission



Projector Signal Map



Extended Mac OS X Compatibility





To use wireless functions, a PC is required that meets the conditions given below.

Windows

Microsoft® Windows® 2000 Professional, Windows® XP Professional, Windows® XP Home Edition, Windows® XP Tablet PC Edition, Windows Vista™ Ultimate 32-bit. Windows Vista™ Business 32-bit, Windows Vista™ Home Premium 32-bit, Home Basic

Intel® Pentium® III 800 MHz or higher, or other compatible processor (1 GHz or higher CPII:

is recommended when using Live mode)

Free hard disk space: 60 MB or more

Hardware conditions: CD-ROM drive or DVD drive (for software installation and viewing the user's manual)

Internet Explorer 6.0 or later, or Netscape Communicator 7.0 or later

Mac

Apple Mac OS X 10.4 and OS X 10.5

CPII: 1-GHz or higher PowerPC G4, or 1.8-GHz or higher Intel® Core™ processor.

256 MB or more (512 MB or high is recommended) Memory:

Free hard disk space: Hardware conditions:

CD-ROM drive or DVD drive (for software installation and viewing the user's manual). Built-in IEEE 802.11b/g wireless LAN adapter must be installed and running normally.

Web browser

Ease of Use

Elegant, Compact Design

The PT-LB75NTU/LB75U has a sleek and elegant appearance that matches its high-performance capabilities. The projector blends well with virtually any room interior, whether it is placed on a desktop or mounted on the ceiling. At 2.96 kg, its light weight and compact design also make it easy to move around.



Quiet Operation


The PT-LB75NTU/LB75U's operating noise is reduced to 29 dB,*4 which minimizes noise interruptions during meetings or lectures.

Quick Operation

- Three-Second Speed Start: With Speed Start, the image appears in about three seconds after you press the power button.
- Auto Search: When a source is connected and you switch the unit on, it automatically detects what kind of source is connected and begins projection.
- Real-Time Keystone Correction: The projector automatically senses if you adjust its angle (vertical direction) during operation and instantly makes whatever keystone correction is necessary for optimum viewing.
- **Direct Power Off:** Because the cooling fan keeps operating until the lamp is cooled, you can disconnect the power cable and move the projector as soon as your presentation is finished, or turn off the room's main power when the unit is mounted on the ceiling.

Ceiling-Installation Capability

The projector can be permanently installed on the ceiling by using the optional ET-PKB80 ceiling mount bracket.





Abundant Connection Terminals

Designed for versatility, each projector comes equipped with a host of connection terminals. The RS-232C specifications are the same as in previous Panasonic models, so replacement is quick and easy.

Easy Lamp Replacement from the Rear

For easier maintenance, you can replace the lamp from the rear. The lamp is easily replaced even after the projector is installed on the ceiling.



Easy-to-Use Remote Control

The control range and distance have been extended compared to previous models, and the buttons are now larger and easier to use.





PT-LB75NTU

PT-LB75U



Other Valuable Features

- Anti-theft features: Security anchor, user password, control panel lock and text superimposing
- Index Window
- Auto power off
- HDTV compatibility
- Picture mode selection (standard/dynamic/natural)
- Blackboard mode allows you to project images onto an ordinary classroom or conference room blackboard

Security anchor

- 3x digital zoom
- AV mute
- Selectable 17-language on-screen menu
- · Closed caption decoder built-in



A soft carrying bag is supplied.





All PT-LB75 Series projectors are carefully manufactured at the Panasonic factory in Japan, under strict quality control. This is another, very important advantage of a Panasonic projector.

Ecology-Conscious Design

Panasonic works from every angle to minimize environmental impact in the product design, production and delivery processes, and in the performance of the product itself over its life cycle. The PT-LB75 Series reflects the following ecological considerations.

- Lead-free solder is used to mount components to the printed circuit boards.
- No halogenated flame retardants are used in the cabinet.
- No styrofoam is used in the packing materials.
- Lead-free glass is used for the lens

Specifications (The specifications and design are subject to change without notice as product development proceeds.)

Models		PT-LB75NTU			PT-LB75U		
Power supply			100-240 V	AC, 50/60 Hz			
Power consumption		300 W (Approx. 4 W in standby mode with fan stopped)					
LCD panel	Panel size	0.63" (16 mm) diagonal, 4:3 aspect ratio					
	Display method	Transparent LCD panel (x 3, R/G/B)					
	Drive method	Active matrix					
	Pixels	1,024 x 768 (x 3)					
Lens		Manual zoom (1:1–1:1.2), manual focus, F 1.65–1.93, f 18.53–22.18 mm					
Throw ratio		1.4–1.7:1					
Lamp		220 W UHM™ lamp					
Projection size (diagonally)		33-300 inches (4:3 aspect ratio)					
Colors		Full color (16,777,216 colors)					
Brightness*1		2,600 lumens					
Center-to-corner uniformity*1		85 %					
Contrast ratio*1		500:1 (full on /full off)					
Resolution (RGB)		1,024 x 768° ²					
Scanning frequency	RGB	Horizontal: 15–91 kHz, Vertical: 50–85 Hz					
	YP_BP_R	480i (525i): fr 15.75 kHz; fv 60 Hz 480p (525p): fr 31.5 kHz; fv 50 Hz	576i (625i): fн 15.63 kHz; fv 60 Hz 576p (625p): fн 31.25 kHz; fv 50 Hz	720р (750р): fн 45.00 kHz; fv 60 Hz 720р (750р): fн 37.50 kHz; fv 50 Hz	1080i (1125i): fн 33.75 kHz; fv 60 Hz 1080i (1125i): fн 28.13 kHz; fv 50 Hz		
	S-Video/Video	NTSC, NTSC4.43, PAL-M, PAL60: fix 15.75 kHz; fix 60 Hz PAL, SECAM, PAL-N: fix 15.63 kHz; fix 50 Hz					
Optical axis shift		5:1 (fixed)					
Keystone correction range		Vertical: ±30°					
On-screen menu		17 languages: English, French, German, Spanish, Italian, Korean, Russian, Chinese, Japanese, Swedish, Norwegian, Danish, Portuguese, Polish, Hungarian, Czech, and Tha					
Installation		Trianguages: English, French, German, Opanish, Hahan, Kerean,					
Built-in speakers		1.0 W (monaural) output power					
Terminals	COMPUTER 1 IN	D-sub HD 15-pin x 1					
	COMPUTER 2 IN/1 OUT	D-sub HD 15-pin x 1 (input/output selectable using on-screen menu)					
	VIDEO IN	RCA pin x 1					
	S-VIDEO IN	Mini Jih 4-pin x 1					
	AUDIO IN	RCA (L-R) x 1 (for VIDEO/S-VIDEO)					
	COMPUTER AUDIO IN	M3 (stero) x 1					
	VARIABLE AUDIO OUT	M3 (stereo) x 1					
	SERIAL	D-sub 9-pin x 1 (RS-232C)					
Power cord length		2 m (6.7)					
Cabinet material		Molded plastic (PC+ABS)					
Dimensions*3 (W x H x D)		368 x 88 x 233 mm (14-1/2 x 3-15/32 x 9-3/16)					
Weight		2.96 kg (6.5 lbs.)					
Operation environment	Temperature	0°-40°C (32°-104°F)					
- F	Humidity	20%–80% (no condensation)					
Wireless LAN	Standard	IEEE802.11b/c		1			
	Operation range*4	Approx. 30 m (98		1			
	Infrastructure mode	WPA-PSK (TKIP/AES), 128		1	_		
	Ad-hoc mode	128/64-bit WE					
Wireless remote control unit	Power supply	3 V DC (AA battery x 2)					
	Operation range*4	Approx. 15 m (49'3' feet) when operated from directly in front of the signal receptor					
	Dimensions (W x H x D)	48 x 163 x 24.5 mm (1.7/8 x 6-13/32 x 31/32)					
	Weight	117 (4.2 oz) (including batteries)					
Supplied accessories		Power cord, power cord secure lock, wireless re control, VGA cable, carrying bag, Wireless	emote control, batteries for remote	Power cord, power cord secure loc	k, wireless remote control, batteries for remo SA cable, carrying bag		

*1: Measurement, measuring conditions, and method of notation all comply with ISO 21118 international standards. *2: Input signals that exceed this resolution will be converted to 1,024 x 768 pixels.
*3: Protruding parts are not included. *4: Operation range differs depending on the environment.

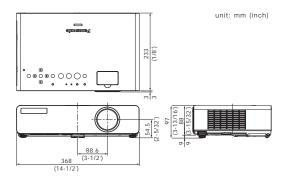
PT-LB75NTU/LB75U Projection Distance (4:3)

Project size (diagonal)	Project Min (wide)		tance (L) Max (telephoto)	Height from the edge of screen to center of lens (H)
0.84 m / 33~	- /	-	1.1 m / 3.7	0.08 m / 0.28°
1.02 m / 40~	1.1 m /	3.7	1.4 m / 4.5	0.10 m / 0.33
1.52 m / 60°	1.7 m /	5.6	2.1 m / 6.8°	0.15 m / 0.50°
2.03 m / 80°	2.3 m /	7.6	2.8 m / 9.1	0.20 m / 0.67
2.54 m / 100°	2.9 m /	9.5	3.5 m / 11.4	0.25 m / 0.83
3.81 m / 150°	4.3 m / 1	4.3	5.2 m / 17.1	0.38 m / 1.25
5.08 m / 200°	5.8 m / 1	9.0	7.0 m / 22.9°	0.51 m / 1.67
7.62 m / 300°	8.7 m / 2	8.6	10.5 m / 34.4	0.76 m / 2.50°

NOTES ON USE

- · The projector uses a high-voltage mercury lamp that contains high internal pressure. This lamp may break, emitting a large sound, or fail to illuminate, due to impact or extended use. The length of time that it takes for the lamp to break or fail to illuminate varies greatly depending on individual lamp characteristics and usage conditions.
- The brightness of the lamp will gradually decrease with use.
 The projector includes consumable parts. The frequency of replacement for the lamp and other consumable parts will increase if the projector is subjected to extended, continuous use. For details, please consult a service representative.

Dimensions



Panasonic Projector Systems Company, Unit of Panasonic Corporation of North America www.panasonic.com/projectors

Headquarters 3 Panasonic Way, 4B-9 Secaucus, NJ 07094 888-411-1996

Panasonic Canada Inc. 5770 Ambler Drive Mississauga, Ontario Canada L4W 2T3 905 624 5010

Projectors Global Web Site: http://panasonic.net/pavc/projector Please contact Panasonic or your dealer for a demonstration.







Weights and dimensions shown are approximate. Specifications are subject to change without notice. Product availability differs depending on region and country. This product may be subject to export control regulations. URM is a trademark of Maisushita Electric Industrial Co., Ltd. Intel and Pentium are registered trademarks of Intel Corporation, Windows is either a registered trademark as of Intel Corporation in the United States and/or other countries. All other trademarks or line property of their respective trademark owners. Projection images simulated. (C) 2006 Panasonic Projector Systems Company is a Unit Company of Panasonic Corporation of North America. All rights reserved. (C) 2006 Maisushita Electric Industrial Co., Ltd. All rights reserved.