SONY

VPL-CW256 & VPL-CW276 Projectors

WXGA resolution installation projectors with 4500 and 5100 lumens brightness







ECO Lamp Dimming

These projectors (if this function is selected) can reduce brightness by 10-15% without detection as well as reducing power consumption. After a user pre-sets the time, the power consumption will reduce even more and the brightness will reduce to 30%, with instant 100% brightness returning as soon as a new signal input is

ECO Picture Mute - (Instant Off/Instant On)

The new ECO Picture Mute feature reduces brightness to 30% and reduces power consumption with a push of a button saving cost and lamp hours. This feature can be used in the classroom as instant off/instant on inbetween class changes or in the corporate market as a tool to redirect attention away from the screen. There is no need to power completely off and turn back on which is time consuming.

4000/5000 Hours Lamp Life*

A new driving scheme reduces gap expansion that minimises brightness gradation. A new cooling system allows uniformity in the temperature of the glass bulb which prevents

VPL-CW250 nds recommended aimp replacement time of 5000° hours in Low lamp mode. VPL-CW276 has recommended lamp replacement time of 4000° hours in Standard lamp mode. The VPL-CW256 and VPL-CW276 are designed to deliver a low total cost of ownership and include easy to operate, environmentally conscious features without compromising on superior quality and reliability.

The projectors offer 4500 and 5100 lumens of colour brightness and 1.32 - 1.91:1 throw ratio for new or replacement business in most large classrooms or large meeting rooms.

Furthermore, in common with all Sony projectors, these projectors feature the Sony BrightEra 3LCD inorganic panel technology that delivers higher picture quality, substantially brighter images, higher efficiency, better contrast, consistent colour stability and longer durability and usability.

The VPL-CW256 features 3 brightness modes to suit each individual user's needs. The low brightness mode generates lower operating costs by reducing power consumption and extending the lamp lifetime to approximately 5000 hours. The VPL-CW276 replaces the low mode brightness feature with Auto Mode, allowing the lamp brightness to change with the image presented for optimum efficiency and picture quality. Both projectors have video inputs, HDMI and RJ45 or RS232C connectors for control, and a contrast ratio of 3700:1 for the VPL-CW256 and 3000:1 contrast ratio for the VPL-CW276.

Lens Shift Function

The projectors are equipped with horizontal and vertical lens shift functions for greater installation flexibility. Using this function, the position of the projected image can be moved vertically +/- 5% and horizontally +/- 3%.

1.32 - 1.91:1 Throw Ratio

Both offer a 1.32 - 1.91:1 throw ratio that can accommodate most large classrooms or large meeting rooms current replacement installation.

Other Features

ECO Mode Key

Users can easily select power-saving ECO Modes. The most energy-efficient mode is accessible though a single button-push with further adjustments available through an easily understood menu system.

Filter replaced at the same time as Lamp

The filter only needs to be changed when a new lamp is fitted, potentially halving disruption due to maintenance.

Vertical and Horizontal Keystone Adjustment

The projectors can correct keystone distortion* by V: +/- 30% H: +/- 20% for perfect installation adjustment.

* Note that since this is an electronic correction, it will reduce the picture quality slightly.

Image Warping

The image warping feature allows an 8 point (4 corners and 4 sides) image adjustment for convex or concave projected surfaces. Making adjustments is easy with the remote control and the on-screen operating menu.

Digital Zoom

With Digital Zoom, users can enlarge a selected area of a computer-souce image on the screen up to four times.

Multiple Picture Modes

The VPL-CW256 and CW276 have six picture modes (Dynamic, Standard, Game, Living, Cinema and Presentation) that can be selected to suit the nature of the source material.

3LCD BrightEra Technology

The Sony 0.63 inch BrightEra inorganic TFT 3-LCD panels deliver improved panel light resistance, higher resolution, high brightness and increased panel reliability.

Smart APA (Auto Pixel Alignment)

When a computer is used as a picture source, APA automatically optimises Phase, Pitch and Shift values. These can also be adjusted manually.

Auto Input Search

Auto Input Search detects which input has an incoming signal and automatically switches to it. This makes it easier for users to set up the projectors prior to making a presentation.

Picture Muting

If the picture needs to be turned off, all it takes is a single button-press on the remote control. This will mute audio at the same time. There is also a separate "mute audio" button for audio-only muting.

Audio Switcher Facility

To avoid the need for a separate audio switcher, the projectors can be used to select between two audio sources, routing them via a variable audio output to the room amplification system.

Picture Freeze Function

Picture Freeze is useful during presentations where users need to look at other material on their PC's screen without the viewing audience being aware. Freeze the current image and users can use their PC independently of the display from the projectors.

Off and Go

At the end of a presentation, users can turn off the power supply to the projectors immediately, instead of going through a 'power down' cycle.

Direct Power On/Off

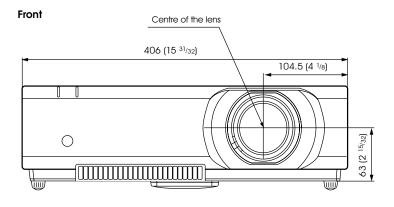
With this function, there is no need to go through 'Standby' mode when powering up the projectors. The projectors can be set to activate as soon as power is supplied.

Built-in Security Measures

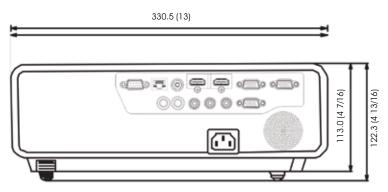
Both projectors have a package of security measures, including password protection and physical anti-theft anchor points.

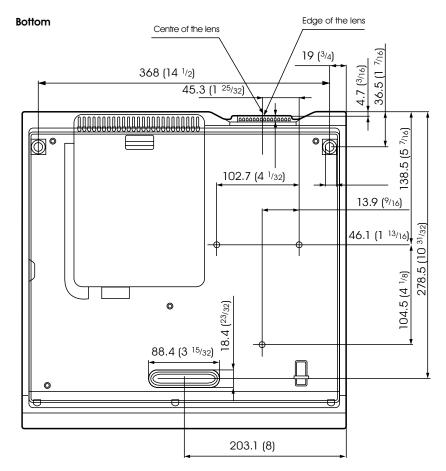
Connector Panel





Side





Unit: mm (inches)

Projectors sold into the EU, Norway and Switzerland come supplied with a 3 Year projector and 1 year/1000 hour lamp cover PrimeSupport pack. This offers unique services and benefits over and above standard warranty:-3 Year projector and 1 year/1000 hour PrimeSupport Cover.

Freephone telephone helpdesk support (00800 7898 7898) in 5 languages.

Collection, repair and return anywhere in EU, Norway and Switzerland.

In addition, optional PrimeSupport Plus packs can be purchased which can further enhance the 3 year support to give extra peace of mind:-

- A 2 year extension of the standard 3 year PrimeSupport to give longterm assurance of expert support, technical assistance and repairs f or 5 years from purchase date.
- Provision of a loan unit for 3 or 5 years cover to ensure minimal impact to the customer's business in case of product failure.







		VPL-CW256	VPL-CW276		
Display system		3 LCD system			
	Size of effective display area	· ·			
	Number of pixels	3,072,000 (1280 x 800 x 3) pixels			
	Zoom	x1.45			
	Focus	Manual			
	Lens Shiff	Manual V: +/- 5% H: +/- 3%			
Throw Ratio		1.32 - 1.91:1			
Light source		High-pressure mercury lamp 245 W type	High-pressure mercury lamp 280 W type		
Recommended lamp replacement time*1		3000 H / 4000 H / 5000 H (Lamp mode: High / Standard / Low)	3000 H / 4000 H (Lamp mode: High / Standard)		
Filter cleaning cycle*1		Max. 5000 H / same time as lamp replacement is recommended	Max 4000 H / same time as lamp replacement is recommended		
Screen size		40" to 300" (1.02 m to 7.62 m)			
	ode: High / Standard / Low)	4500 lm / 3400 lm / 2500 lm 5100 lm / 4200 lm / Auto			
		4500 lm / 3400 lm / 2500 lm	5100 lm / 4200 lm / Auto		
Contrast ratio (full white / full black)*2		3700:1	3000:1		
Contrast ratio (full white / full black)*2		29dB (Low)	34dB (Standard)		
Fan noise Speaker		29GB (LOW) 34GB (SIGINOGIA)			
		· · · · · · · · · · · · · · · · · · ·			
	Horizontal Vertical	19 kHz - 92 kHz 48 Hz - 92 Hz			
requericy					
	Computer signal input	Maximum input signal resolution: UXGA 1600 x 1200*3 (resizing display), Panel display resolution: 1280 x 800 pixels			
Video signal input		Video (Composite), 15k (480/60i, 575/50i), DTV (480p/60p, 575/50p, 720/60p, 720/50p, 1080/60i, 1080/50i)			
Colour system		NTSC3.58, PAL, SECAM, NTSC4.43, PAL-M, PAL-N, PAL60			
Colour System Resolution		720 TV Lines			
(V & H) Keystone correction OSD language		Vertical: Max. +/- 30 degrees Horizontal: Max. +/- 20% degrees			
		23-languages (English, French, German, Italian, Spanish, Portuguese, Japanese, Chinese, Korean, Russian, Dutch, Norwegian, Swedish, Thai, Arabic, Turkish, Polish, Vietnamese, Farsi, Indonesian, Finnish, Hungarian, Greek)			
Computer and video signal input/output	INPUT A	RGB / Y PB PR input connector: Mini D-sub 15-pin (female), Audio input connector: Stereo mini jack			
	INPUT B	RGB input connector: Mini D-sub 15-pin (female), Audio input connector: Stereo mini jack			
	INPUT C	HDMI 19-pin, HDCP support. Audio: HDMI audio support			
	INPUT D	HDMI 19-pin, HDCP support. Audio: HDMI audio support			
	VIDEO IN	Composite / RCA Audio (L/R)			
	OUTPUT	Monitor output connector 4: Mini D-sub 15-pin (female), Audio output connector 5: Stereo mini jack (variable out)			
Control signal input/output Operating temperature (Operating humidity)		RS-232C connector: D-sub 9-pin (female)			
		LAN connector: RJ45, 10BASE-I/100BASE-TX			
		0°C to 40°C / 32°F to 104°F (35% to 85% (no condensation))			
Storage temperature (Storage humidity)		-10°C to 60°C / -4°F to	140°F (10% to 90%)		
Power requirements		AC 100 - 240V, 3.5A to 1.5A, 50Hz/60Hz AC 100 - 240V, 4.0A to 1.7A, 50Hz/60Hz			
Power consumption	AC 100 V to 120 V	346W / 282W / 241W (lamp mode: High / Standard / Low)	395W / 341W (lamp mode: High / Standard)		
	AC 220 V to 240 V	326W / 267W / 230W (lamp mode: High / Standard / Low)	372W / 320W (lamp mode: High / Standard)		
Power Consumption	AC 100 V to 120 V		, , , , , , , , , , , , , , , , , , , ,		
		3W (LAN) when standby is set to Stando	ard / 0.5W when standby is set to Low		
	AC 220 V to 240 V	on (Birly monitoral addy is do no drainada y door mistrodrady is do no com			
Heat dissipation	AC 100 V to 120 V	1180 BTU/h	1348 BTU/h		
	AC 220 V to 240 V	1112 BTU/h	1269 BTU/h		
Standard outside dimensions		W 406 x H 122.3 x D 330.5 mm / W 15 31/32 x H 4 13/16 x D 13 in. W 406 x H 113 x D 330.5 mm / W 15 31/32 x H 4 4/16 x D 13 in (without protrusion)			
Mass		Approx 5.6kg			
Supplied accessories		RM-PJ8 Remote Commander (1), CR2025 Lithium Battery (1), Power Cord (1), Mini D-Sub 15-pin cable (1), Lens Cap (1), Operating Instructions (1), EU Battery Info, Warranty Documentation Quick Reference Manual (1)			
Optional accessories		LMP-C240 Projector Lamp	LMP-C280 Projector Lamp		
Optional accessories		LIVIF-CZ40 FIOJECIOI LOITIP	LIVIF-C200 PIOJECIOI LAITIP		

Optional Accessories





- *1: The figures are expected maintenance time and not guaranteed. They will depend on the environment or how the projector is used.
 *2: The value is average.
 *3: Available for VESA reduced blanking signal.
 *4: Not available in Standby.
 *5: Works as audio switcher function. From current channel only. Not available in Standby.

- channel only. Not available in standby.

For full features visit www.pro.sony.eu/products/projectors-installation

© 2014 Sony Corporation. All rights reserved. Reproduction in whole or in part without permission is prohibited. Features and specifications are subject to change without notice. All non-metric weights and measurements are approximate. 'Sony' and 'BrightEra' are registered trademarks or trademarks of Sony Corporation. All other trademarks are the property of their respective owners.

Distributed by		

Sony is the leading supplier of AV/IT solutions to businesses across a wide variety of sectors including, Media and Broadcast, Video Security, Medical, Digital Cinema and Displays. It delivers products, systems and applications to enable the creation, manipulation and distribution of digital audio-visual content that add value to businesses and their customers. With over 25 years' experience in delivering innovative marketleading products, Sony is ideally placed to deliver exceptional quality and value to its customers. Collaborating with a network of established technology partners, Sony delivers end-to-end solutions that address the customer's needs, integrating software and systems to achieve each organisation's individual business goals. For more information please visit www.pro.sony.eu

Follow us on Twitter at @SonyProEurope / www.twitter.com/sonyproeurope

HCT_VPL-CW256/276_Datasheet_J3461_ENG_17/12/14_V1

